PRODUCT CODE 0010

Apcolite Advanced Heavy Duty Emulsion

Asian Paints Apcolite Advanced Emulsion provides a rich and matt finish with excellent stain cleanability and resistance

PRODUCT BENEFITS

Rich Matt Finish

Asian Paints Apcolite Advanced Emulsion offers a rich matte finish which helps in hiding surface undulations.

Advanced Stain Guard

Ensures lower stain pick up & easy cleanability for different kinds of household stains.

Fungus And Mildew Resistance

Apcolite Advanced Emulsion is designed to protect your walls against unwanted fungus that can cause considerable damage.

2X Film Strength

The film is twice as strong to a regular emulsion which ensures a durable finish

This makes the paint resistance to wear and tear increasing the life of the paint.

Tough film which keeps your wall beautiful even after cleaning it multiple times.



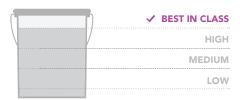






PRODUCT FEATURES

WASHABILITY




COLOURS AVAILABLE

*Currently available in more than 1700 shades as per the Asian Paints Colour Spectra.



COVERAGE



**Actual coverage may vary from the guoted coverage due to factors such as application condition, surface preparation and porosity.

AVAILABLE PACKS



Shelf life: 3 years from date of manufacture in original tightly closed containers away from direct sunlight and excessive

FINISH

APPLICATION

STEP 2 DECOPRIME CEMENT PRIMER (ST) / DECOPRIME CEMENT

BRUSH / ROLLER / SPRAY

STEP 3
ACRYLIC WALL PUTTY

STEP 5
DECOPRIME CEMENT PRIMER (ST) / DECOPRIME CEMENT

BRUSH / ROLLER / SPRAY

STEP 7
FIRST COAT APCOLITE
ADVANCED EMULSION
OPTIONAL

STEP 8
SECOND COAT APCOLITE

PUTTY KNIFE

STEP 4 SANDING



Refer to sheen levels in technical details

HOW TO APPLY

PRE PAINTING STEPS







PLASTER New masonry surfaces must be allowed to cure completely. It is recommended to allow 28 days as the curing time for new masonry

CLEANING Surface should be free from any loose paint, dust or grease. Growths of fungus, algae or moss should be removed by wire brushing and water. In case of areas having excessive dampness use Asian Paints DampBlock to limit further dampness. When the underlying surface exhibits chalkiness, in spite of thorough surface cleaning, use Asian Paints Exterior Sealer (X1).

FILLING FOR CRACKS For filling cracks upto 3mm use Asian Paints Crack Seal.

FILLING FOR HOLES & DENTS

In case of dents and holes use Asian Paints Acrylic Wall Putty or white cement and fine sand in the ratio 1:3

Apcolite Advanced Emulsion should not be applied on surfaces / substrates that are subjected to continuous seepage or dampness.

PAINT APPLICATION PROCESS

	CODE	THINNER	DILUTION %	APPLICATION VISCOSITY ¹	RECOATING PERIOD
	SAND THE SURFACE WITH SAND PAPER 180 AND WIPE CLEAN				
	0359 0360	MTO*	BRUSH / ROLLER 8 - 10 SPRAY 15 - 20 80% – 100 %	BRUSH / ROLLER 30 - 40 SPRAY 20 - 25 BRUSH / ROLLER 30 - 40 SPRAY 20 - 25	6 - 8 HRS 4 - 6 HRS
	1354	WATER	BASED ON REQUIREMENT	N/A	4 - 6 HRS
SAND THE SURFACE WITH SAND PAPER 180 AND WIPE CLEAN					
	0359 0360	MTO* WATER	BRUSH / ROLLER 8 - 10 SPRAY 15 - 20 80% – 100 %	BRUSH / ROLLER 30 - 40 SPRAY 20 - 25 BRUSH / ROLLER 30 - 40 SPRAY 20 - 25	6 - 8 HRS 4 - 6 HRS
SAND THE SURFACE WITH SAND PAPER 320 AND WIPE CLEAN					
	0010	WATER	BRUSH 40 - 50 SPRAY 60 - 65	BRUSH 30 - 40 SPRAY 20 - 25	4 - 6 HRS
	0010	WATER	BRUSH 40 - 50 SPRAY 60 - 65	BRUSH 30 - 40 SPRAY 20 - 25	4 - 6 HRS

- Mineral Turpentine Oil
- As measured through a Ford cup.
 Recoat period is quoted for 25°C and 50% Relative Humidity, these may vary under different conditions.

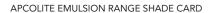


HOW TO CHOOSE COLOURS

Browse through Asian Paints colour tools to help you find the right colour combination

COLOUR SPECTRA DECK*

INTERIOR COLOUR COMBINATIONS GUIDE









*These shades are for reference only. Please refer to the Colour Spectra or Colour Palette for correct shade reference

ADDITIONAL INFORMATION

VOC CONTENT



Asian Paints Apcolite Advanced Emulsion is a low VOC content emulsion.

PRECAUTIONS

- > Do not apply when ambient temperature is less than 10°C or if the temperature might drop to this level within 4 hrs of application.
- > Do not over-thin or over-extend the brush.
- > Tint using Asian Paints machine colourants only
- > Stir well and strain before use.
- > Tinted paints need thorough shaking immediately after tinter addition as well as before use.

POST PAINTING CARE

For best performance ensure dry dust cleaning at regular intervals. Allow drying time of 3 weeks for proper film formation before any sponge cleaning with mild soap solution.

TECHNICAL DETAILS

- a. Drying time: Surface dry time 30 min
- b. Sheen levels: 2 4 at 60 deg GH
- c. Recoatability: 4 hours
- d. Flash point IS101/1987 Part 1, Sec 6: NA
- **e. Stability of thinned paint:** To be used within 24 hours

SAFETY FEATURES

- > Kindly refer to the MSDS for Asian Paints Apcolite Advanced Emulsion which gives detailed information on safety measures while handling the paint, which is available on request.
- > Store the container with the lid tightly closed in an upright position, in a cool, dry place
- > Keep out of reach of children and away from eatables.
- > May be harmful if swallowed. In case of ingestion seek immediate medical attention.
- Wear eye protection during application. In case of contact with eyes, rinse immediately with plenty of water and seek medical advice.
- In case of skin contact immediately wash skin with soap and plenty of water. Get medical attention if irritation develops or persists.
- > Do not breathe vapour or spray.It is recommended to wear suitable nose pad during sanding and surface preparation to avoid dust inhalation
- > Do not pour leftover paint down the drain or in water courses.
- > In the event of spills, contain spillage using sand or earth.
- > No added Lead, Mercury or Chromium compounds.